Sampford Courtenay Parish Council Local Snow Plan Policy

As part of the Parish Plan Sampford Courtenay Parish Council support and encourage community engagement within the policies that aim to support resilience within the parish. This Local Snow Plan is one example that seeks the support of Parishioners to take precautions to help themselves and their neighbours should there be heavy snow.

This plan complements and enhances Devon County Council's services that will keep the major strategic routes salted and cleared of snow as quickly as possible. However with a strict programme of priority directed to major roads, smaller communities may become isolated with limited access to roads which have been cleared, so this plan puts actions in place to restore normal access throughout the Parish.



Local Emergency Contact details in case of Snow, flood or other emergency

NAME	CONTACT	AREA	RESPONSIBILITY
Andy & Michele Wilson	wilvin@hotmail.co.uk	Station Road	Co-ordinator / snow clearance
Bob Tucker	bobandjoytucker@gmail.com	Wellsprings Lane	Salter & snow clearance
Malcolm Craig	lowertrecott@btinternet.com	Wellsprings Lane	Salter & snow clearance
Patrick Roberts	Amanda.roberts4@nhs.net	The Square	Salter & snow clearance
Roger Brentnall	01837 82206	The Countryman	Salter & snow clearance
Monica Smale	mgsmale@gmail.com	Appledore Hill	Salter & snow clearance
David Boting Page	davidbottingpage@gmail.com	Sampford Chapple	Salter & snow clearance
Bill Robertson	Lyfieldswar@gmail.com	Chapple Lane	Salter & snow clearance
Jackie Hedges	markmphedges@btinternet.com	New Inn cross roads	Salter & snow clearance
James Rogers	jamessrogers120@gmail.com	Hammetts Hill	Salter & snow clearance
Rachael Martin	rachaelmartyn18@gmail.com	Wellsprings Lane	Salter & snow clearance
Thomas Roberds	rachaelmartyn18@gmail.com	Wellsprings Lane	Salter & snow clearance
Colin Coleman	colin@ischq.com	The Beeches	Co-ordinator / snow clearance

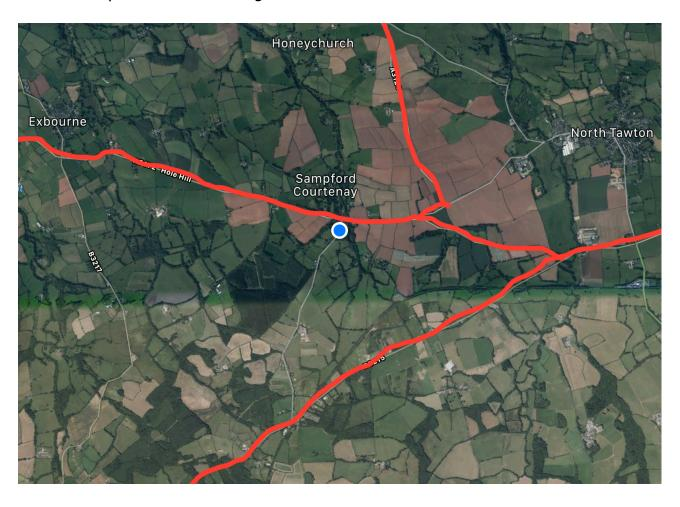
Key to the plan are the Parish Snow Warden's. They are the key points of contact between the local community and SCPC. Our SCPC will maintain a register of the local volunteers who assist to implement this plan. Our Co-ordinators will arrange appropriate training and register volunteers for Sampford Courtenay's Parish Council's public liability insurance.

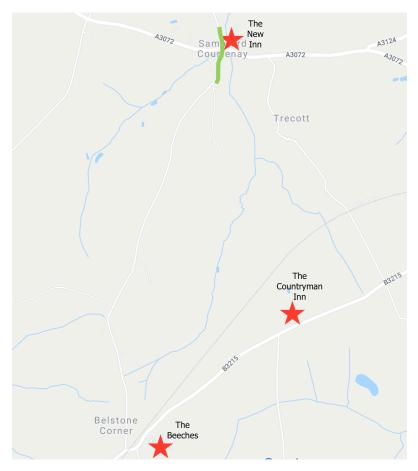
Paris	sh Snow Plan Implementation
1	Pre Snow Activity
1.1	The Parish Council will have responsibility to inspect grit bins and salt bags within the parish to ensure availability in event of implementation of this plan. These are strategically placed to ensure their use to facilitate treatment of minor roads within the Parish during severe weather. See Appendix G. The Snow Wardens will co-ordinate the spreading. Parishioners should not abuse the facilities provided e.g. taking salt and grit for use on private driveways etc.
1.2	Training sessions will be arranged on an annual basis for volunteers including H & S risk assessment. Anyone interested in volunteering please contact the Parish Clerk by emailing SCPCClerk@aol.com
1.3	Review and inspection of grit bins and salt sacks by the Parish Snow Wardens in September as per Appendix G and reorder through SCPC Co-ordinator from DCC Highway Team to be replenished by October annually.
	If any parishioner feels that a location not currently identified on Appendix G requires a salt sack please contact the clerk@sampfordcourtenay-pc.gov.uk
1.4	Consider arrangements for use of Local Snow plough and gritter to support implementation of this plan in particular items 4.2 - 4.5.
1.5	Consider tendering for services as required linked to 4.7 -
	Outstanding action for SCPC to tender for services - Advice from Local Resilience Forum is that purchase of equipment by Parishes is a poor investment due to depreciation and other expenditure such as insurance and maintenance costs.
1.6	There are a number of things that parishioners can implement themselves to become more prepared and resilient for winter and potential snow disruption.
	Please refer to Appendix H - Helping yourselves to be prepared. As well as viewing the 30 Days 30 Ways summary held on the Parish Resilience web page - Action for all Parishioners
2	Action after Snow Warning is issued
2.1	DCC will grit and salt Priority 1 and 2 Routes through the Parish.
	See Appendix A for highlighted Priority routes
2.2	Parish Emergency Management Team will confirm activation of this plan and communicate that via Website and Parish social media page. A log at Appendix J will be commenced.

2.3	SCPC Snow Co-ordinators will liaise with volunteers in key areas to arrange co-ordination if snow disruption occurs.
3	During Snow Disruption to the Parish
3.1	DCC will aim to maintain services to keep the Priority routes in the Parish open.
3.2	SCPC Co-ordinator will liaise with Snow Warden's & Volunteer Team Members to allocate and co-ordinate activity to carry out the Plan once snow has ceased.
4	Following Snow Disruption to the Parish
	When it has stopped snowing and Priority 1 and 2 Routes through the Parish are open:
4.1	Attempts will be made to establish Emergency Car Parks at The New Inn and The Countryman Inn and keep them gritted and clear of snow. Activity will also take place to clear and grit The Beeches. This action will be co-ordinated via the location Co-ordinators & Snow Warden's. See Appendix B for locations.
4.2	DCC (or a contractor) will be asked to clear secondary routes through the Parish from Winkleigh Road to The New Inn via Franklin Hill and the Square; and also Station Road from The New Inn to Sampford Courtenay Station. See Appendix C for routes.
4.3	SC-PC Co-ordinator will liaise with the Snow Warden and Team Members and undertake to clear and grit route from Slade Farm to the Honeychurch Triangle to meet the route above. See Appendix C dotted line.
4.4	SC-PC Co-ordinator will liaise with the Snow Wardens and Team Members and undertake to clear and grit Chapel Lane from Sampford Chapel to the Square; and institute a one-way system from the New Inn to Sampford Chapel via the Chapel Lane. See Appendix D for route.
4.5	SC-PC to commission a contractor to clear Cliston Lane and Wellsprings Lane. See Appendix E for the route.
4.6	SC-PC to commission a contractor to clear from B3215 to Taw Green. See Appendix F for the route.
4.7	Create a liaison with adjoining Parishes to enable support and shared resources where appropriate - Outstanding action for SCPC Co-ordinator
4.8	Link health and wellbeing plan re welfare of elderly and vulnerable in the parish during adverse weather and disruption of services utilising the through volunteer scheme - Coordinated through the SCP Clerk as the single point of contact on 0183782285
	Any Parishioner can request assistance take a look at our request form on the website Request for assistance form

APPENDIX A

DCC Priority 1 & 2 Routes through the Parish





APPENDIX B

Clearance of Emergency Car Parks at The New Inn and The Countryman Inn

Plus Clear and maintain The Beeches on B3215

APPENDIX C

Clearance of Secondary Routes from Honeychurch to Sampford Station



N.B Now includes additional clearance from Slade Farm to Honeychurch triangle.

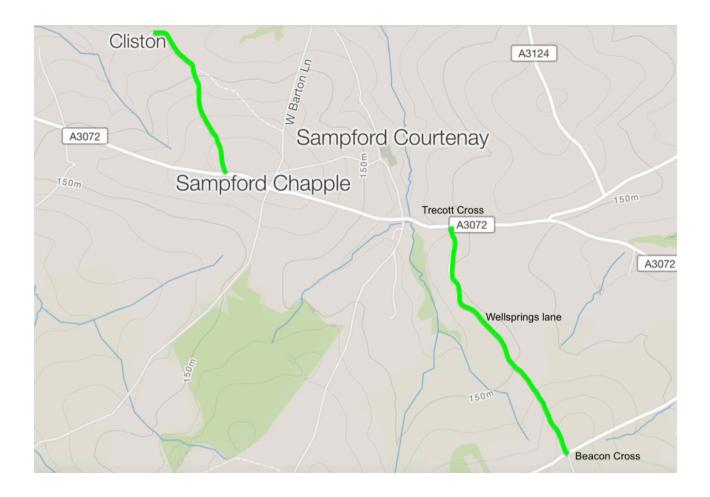
APPENDIX D

Clearance of Secondary Routes within the Parish Chapple Lane with oneway system from the New Inn to Sampford Chapple cross roads via Chapple Lane



APPENDIX E

Clearance of Secondary Routes within the Parish at Cliston Lane & Wellspring Lane



APPENDIX F

Clearance of Secondary Routes through the Parish Beacon Cross (B3215) to Taw Green



APPENDIX G

Summary of locations of Grit bins and Salt bags in the Parish

GRIT BINS	SALT BAGS			
Sampford Courtenay Square	The Countryman Inn (Roger Brentnall)			
Honeychurch Triangle	The New Inn (Malcolm Whybrow)			
Sampford Chapple Crossroads	The Beeches (Kim & Chris Allsebrook)			
Tongue End triangle	Appledore Hill (Monica Smale)			
	Mrs Pyle / Slade Farm / Hillside Honeychurch			
	Franklyns Farm Hill (Veronica Matthews)			
	Wayside Cross Wierford Lane			
	Peacegate Cross			
	Bulland Cross			
	Bus Shelter New Inn cross roads			
	Station Road (Andy Wilson)			
	Trecott (Malcolm Craig)			
	Trecott Wayside Cross			
	Wellspring Road (Bob and Joyce Tucker)			
	Beacon Cross			
	Corscombe (Warden Required)			

If you are aware of any other locations that would benefit from salt to be distributed prior to adverse weather please contact $\underline{clerk@sampfordcourtenay-pc.gov.uk}$

Helping yourselves to be better prepared!

As the winter months approach start to consider the following check list -

Looking after yourself -

- > Get your flu jab if you need advice get information from <u>Facts about the flu and the flu</u> vaccine
- > Be prepared with essential medication when weather warnings are issued
- > Consider the preparation of a grab bag in case of evacuation in periods of snow or other disruption see this advice on what you might need and can plan beforehand Advice on being prepared to grab a bag and go
- > Create a contact list of all the important phone numbers Go to SCPC Resilience Plan page for details of emergency and other useful services. <u>Sampford Courtenay resilience plan</u>

Looking after your home -

- > Check your heating your home should be heated to at least 18°C
- > Consider how you would access vital information if a storm takes out power and phone lines print of the list of useful numbers in advance and keep it with your go bag
- > Check that your pipes are insulated
- Know where your stoptap is?
- > Think about what may be impacted by strong winds guttering, pipes, roof tiles/slates, garden items
- > Check whether you are at risk of flooding particularly after snow melts
- > Freeze a loaf of bread and pint of milk for times of bad weather

Looking after your car -

- > Top up antifreeze screen wash
- > Check your tyres
- > Think about a winter kit for your car
- > Consider alternative commuting plans for severe weather

It is important to record all information during an emergency. Completing a log sheet is an easy way to ensure information is not lost. It can also help support / justify any decisions made or actions taken.

Date	Time	Information / Decision / Action	Initials

HEALTH AND SAFETY RISK ASSESSMENT

RISK ASSESSMENT PROCESS FOR SAMPFORD COURTENAY SNOW WARDENS

Risk assessments are a statutory requirement under the Management of Health and Safety at Work Regulations 1999. These regulations demand that we assess all risks to the health and safety of Staff or other volunteers who may be affected, arising from activities or environment.

1. OVERVIEW

This risk assessment is for activities carried out by registered volunteer snow wardens who support the Sampford Courtenay Parish Council Snow Plan.

The primary objective of this risk assessment is to ensure adequate safety for volunteers carrying out salting and snow clearance following implementation by the SCPC Co-ordinator of the Parish Snow Plan, however for general safety and information, risks are also assessed outside this area.

PERSONS AT RISK:

- The Volunteers
- The public in and around the area of the salting and snow clearance

2. BRIEF DESCRIPTION OF THE ACTIVITIES

A snow plan has been created to implement action that restores normal access throughout the Parish. This plan complements and enhances Devon County Council's services that will keep the major strategic routes salted and cleared of snow as quickly as possible.

Once the plan has been activated by the SCPC it follows a strict programme of priority directed towards smaller communities across the parish which may become isolated with limited access to roads which have been cleared.

3. RISK ASSESSMENT PROCESS

The RA follows the basic process of assessing the "Likelihood of an incident" and 'Impact of the incident occurring" and scores the risk as high, medium or low. The RA then outlines mitigating action to reduce the identified risk. The general principle of managing risk is for Wardens to undertake dynamic risk assessments prior to undertaking any action, if activity cannot take place safely then **don't do it**!

4. RISKS & RISK MITIGATION MEASURES

HAZZARDS WHICH COULD RESULT IN HARM	PERSON AT RISK	LIKELIHOOD SCORE (1-5 where 5 is high)	IMPACT SCORE (1-5 where 5 is fatality)	RISK SCORE:	RISK MITIGATION CONTROL MEASURES
Injury from carrying heavy loads	Wardens	1	2	2	 Appropriate training provided on appropriate use of equipment. Alternative non-mechanical equipment available to salt extended areas Salt sacks strategically positioned to avoid the need to carry distances Alternative means of conveyance to be used at the wardens discretion following dynamic RA i.e wheelbarrows
Injury due to vehicles accessing the road / lane	Wardens	2	3	6	 Wardens to always work in pairs to ensure support and warning of oncoming hazzards. Each pair to carry a charged mobile phone All wardens issued with HiViz jackets to be worn when conducting Warden duties
Hypothermia through prolonged exposure in the cold	Wardens	2	3	6	 Wardens to work in pairs to ensure support in case of emergency Wardens to wear appropriate outer clothing and footwear Arrangements for rotating Wardens using all parish volunteers where salting and snow clearance is likely to be for a prolonged period Wardens to take regular breaks in a warm dry location or cease activity if conditions worsen and assistance is not available after a reasonable period Each pair to carry a charged mobile phone

Slips, trips and falls	Wardens / Public	2	2	4	 Inform wardens of any known hazzards at identified locations at the time of implementing the plan Wardens to wear appropriate footwear Wardens to work in pairs to ensure support in case of emergency Where danger spots are identified seek signage from DCC to warn of Danger
------------------------	---------------------	---	---	---	---

N.b. Whilst the Risk assessment above is a good briefing guide to anyone clearing snow during inclement weather if the Snow plan has not been implemented by the Parish Council the Public Indemnity Insurance will not cover volunteers. All activity outside the Snow Plan is undertaken at own personal risk.